
Nature's Generator Power Panel



Nature's Generator Power Panel

Contents

Introduction ·····	1
- Unpack Your Nature's Generator Power Panel	1
- Unpack Your Solar Panel Accessory Box	
- Assemble Your Solar Panel Cart	3
Using Your Nature's Generator Power Panel	12
- Position Your Power Panel	12
- Use Your Power Panel	13
- Daisy Chain Your Power Panel	14
Technical Specifications	15
Limited Warranty	16

Introduction

Congratulations on your new 100watt power panel, a complete state-of-art solution that recharges your Nature's Generator (sold separately) or Power Pod (sold separately) from the sun.

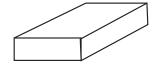
Unpack Your Nature's Generator Power Panel

What are included:

1. 100watt solar panel



2. Solar panel accessory box



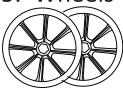
3. Solar cable (for some models)



4. MC4 branch connector (for some models)



5. Wheels

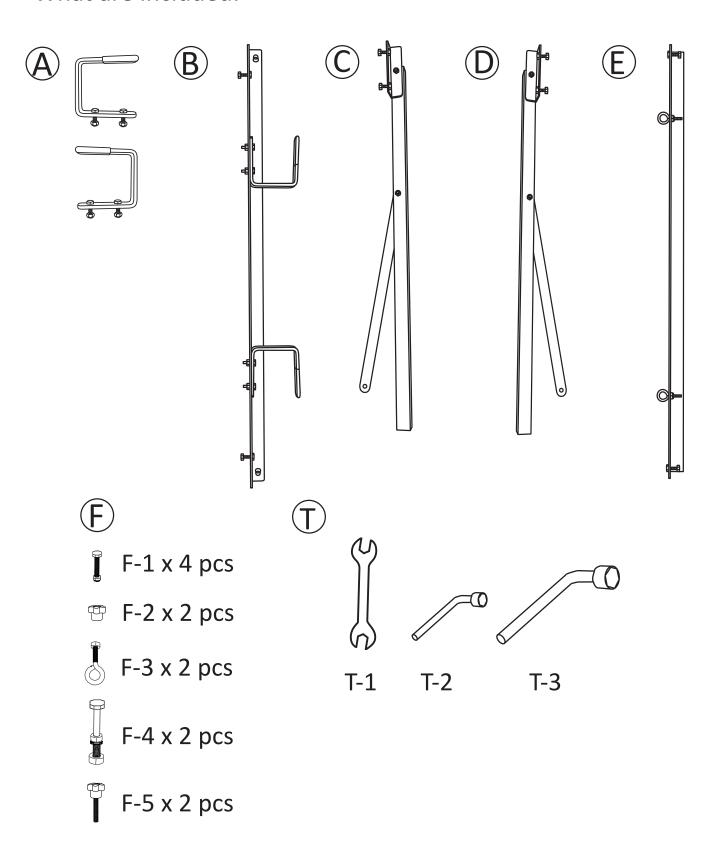


6. This Manual



Unpack Your Solar Panel Accessory Box

What are included:



Assemble Your Solar Panel Cart

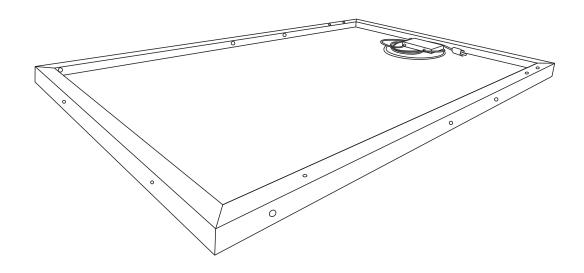
A

CAUTION

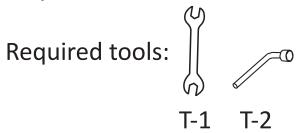
Some parts may contain sharp edges. Wear protective gloves if necessary.

If you have any questions or need assistance during aseembly please call 805.383.0003 or email support@naturesgenerator.com

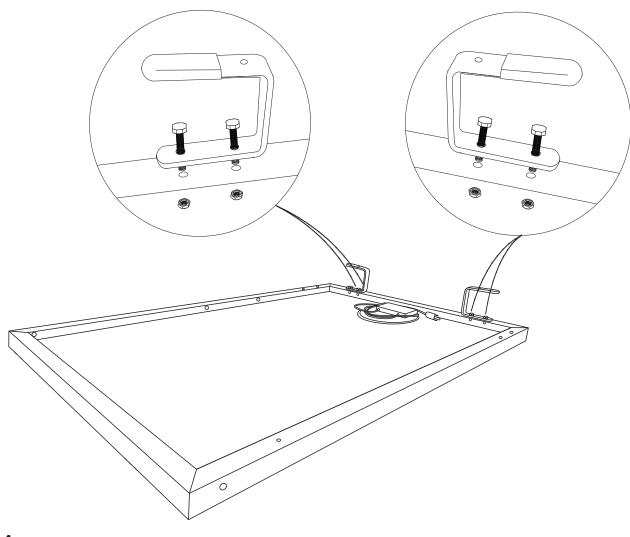
Step 1: Place the solar panel on a flat and soft surface.



Step 2:



Required parts: A



4

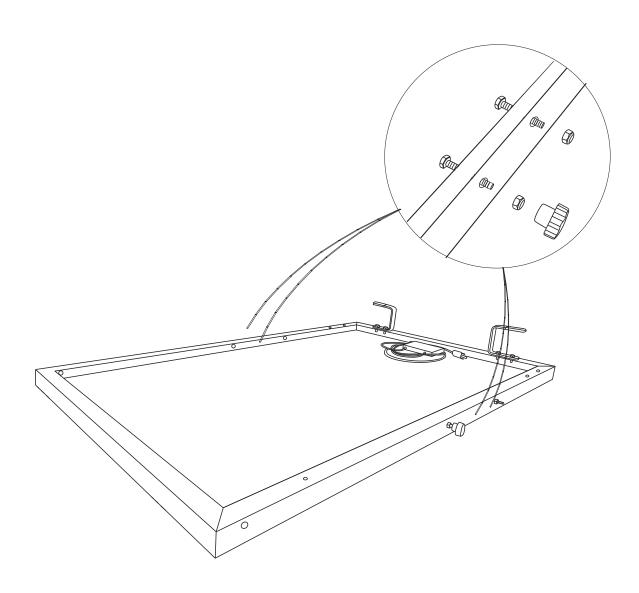
Step 3:

Required tools:

T-1

Required parts: F-1 x 4 pcs

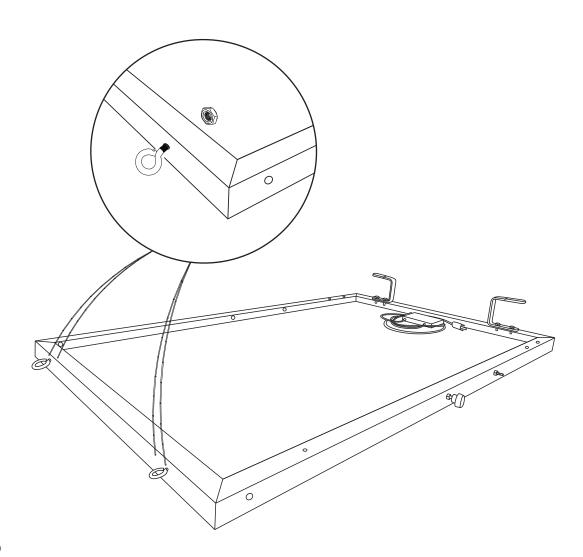
⊕ F-2 x 2 pcs



Step 4:

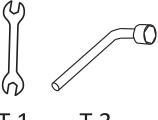
Required tools: T-1 T-2

Required parts: F-3 x 2 pcs





Required tools:



T-1 T-3

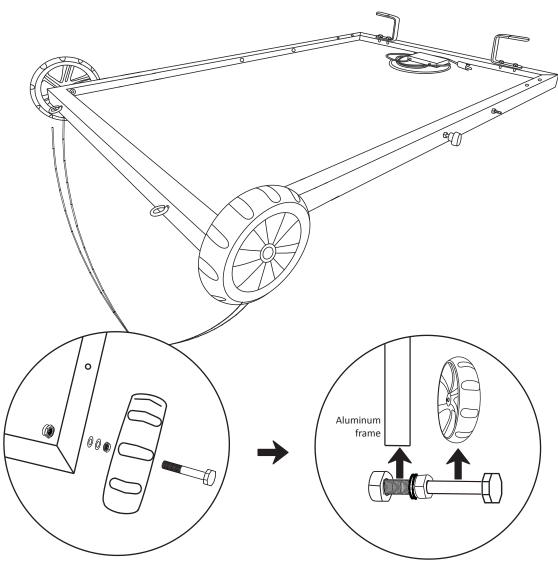
Required parts:



F-4 x 2 pcs



Wheels

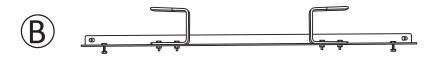


Step 6:

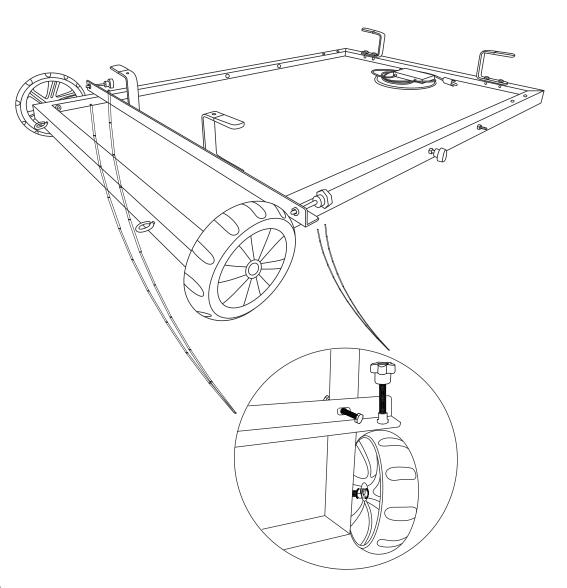
Required tools:

T-1 T-2

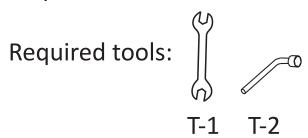
Required parts:

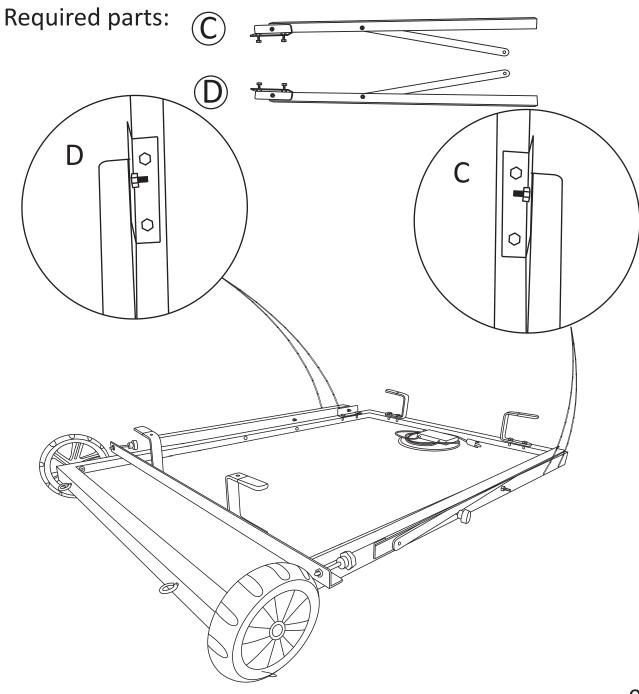


F-5 x 2 pcs



Step 7:



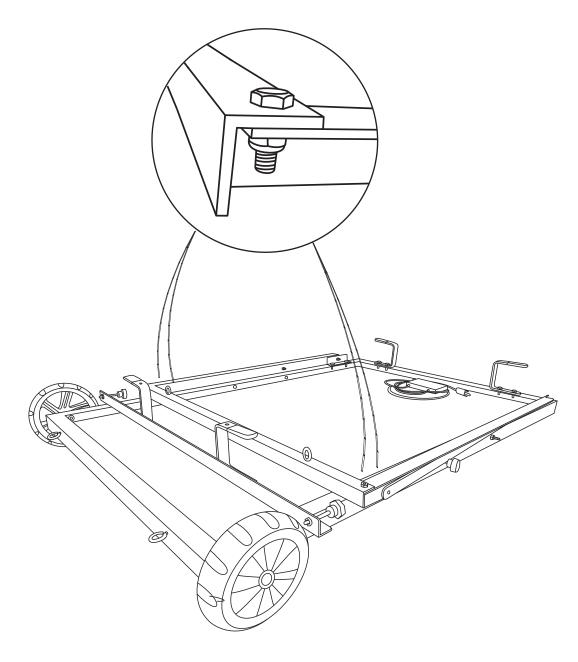


Step 8:

Required tools:

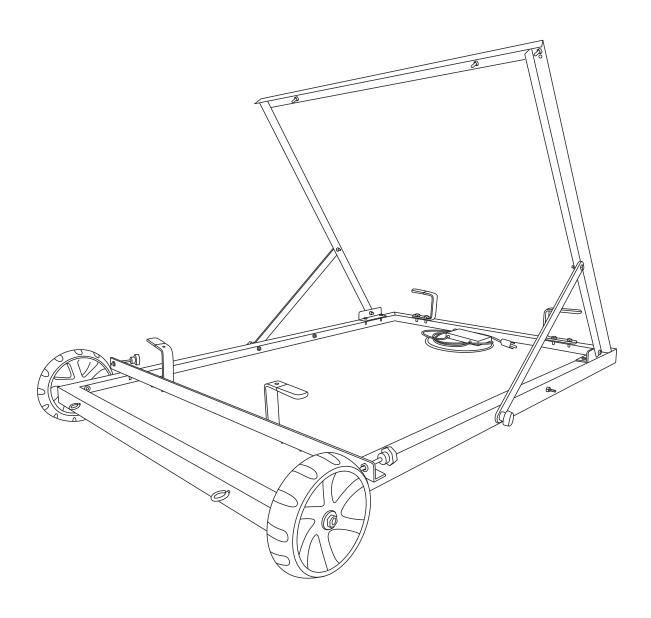
T-1 T-2

Required parts: (E)



10

8. Finish




Using Your Nature's Generator Power Panel

Position Your Power Panel

Please place your power panel where it will get as much direct sunlight as possible. There are three positions as follows:

Flat Position:

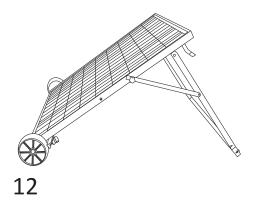
To mount the solar panel semi-permanently or during travel.



Winter Position:



Summer Position:



Use Your Power Panel

Connect the solar panel cable to the solar input port.



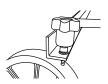
You can use the four eyebolts to anchor the solar panel to the ground.



You can use handles for cable management and predrilled 6mm holes for optional mounting.

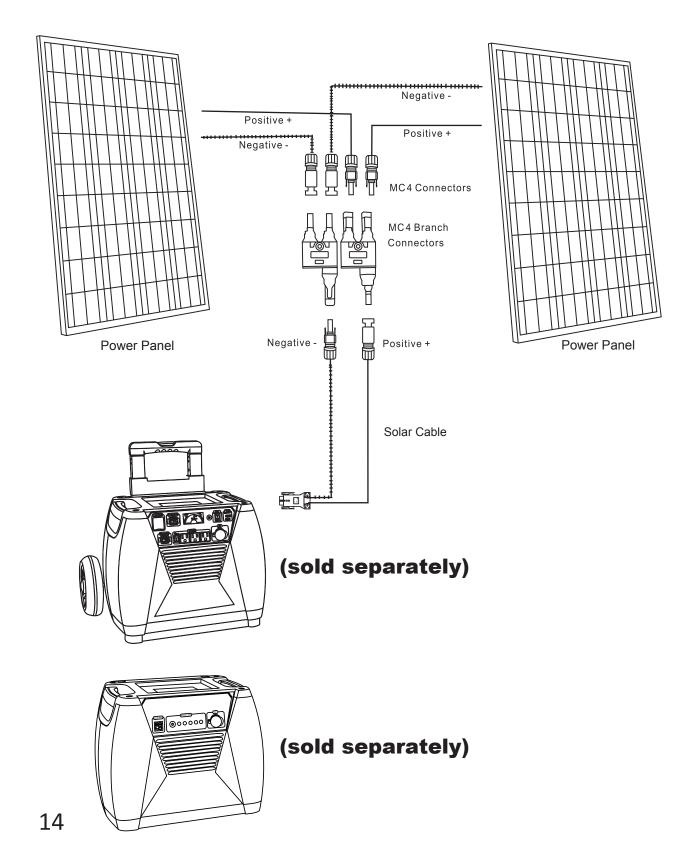


You can turn star knob clockwise to stop the wheel or countercolockwise to release.



Daisy Chain Your Power Panel

To double charging speed, use the parallel connection method.



Visit Naturesgenerator.com for More Information

Technical Specifications

Rated Power: 100W

Voltage: 17V ~ 22V

Fuse Rating: 8A

Cell: Polycrystalline

Certifications:







Limited Warranty

One Year Limited Warranty

Huntkey USA Inc. warrants to you, the original purchaser of this new product, that the product shall be free of defects in the original manufacture of the material or workmanship for a period of one (1) year from the original date of your purchase of the product ("Warranty Period"). This product must be purchased from an authorized dealer and packaged with this warranty statement. This warranty does not cover refurbished product.

What does this Warranty Cover?

During the Warranty Period, if the original manufacture of the material or workmanship of the product is determined to be defective by an authorized dealer, Huntkey USA Inc. will (at its sole option): (1) repair the product with new or rebuilt parts; or (2) replace the product at no charge with new or rebuilt comparable products or parts. Products and parts replaced under this warranty become the property of Nature's Generator and are not returned to you. If service of products or parts are required after the Warranty Period expires, you must pay all labor and parts charges. This warranty lasts as long as you own your product during the Warranty Period. Warranty coverage terminates if you sell or otherwise transfer the product.

How to Obtain Warranty Service?

Please call 1-805-383-0003 Monday through Friday, 8:30AM to 4:30PM PST. You will be provided with a Return Merchandise Authorization (RMA) number and return instructions. Send product to:

Huntkey USA, Inc. 735 W Ventura Blvd., Suite B Camarillo, CA 93010

Please include the RMA number prominently displayed on the shipping box and include your name, phone number and address with the product inside the box.

Where is the Warranty Valid?

This warranty is valid only to the original purchaser of the product in North America (United States, Canada and Mexico).

What does the Warranty not Cover?

This warranty does not cover:

- Cosmetic damage
- Damage due to acts of God, such as lightning strikes
- Accident
- Misuse
- Abuse
- Negligence
- Commercial use
- Modification of any part of the product
- Damage due to incorrect operation or maintenance
- Connection to an incorrect voltage supply
- Attempted repair by anyone other than a facility authorized by Huntkey USA Inc. to service the product
- Products sold as is or with all faults
- Consumables, such as batteries
- Products where the factory applied serial number has been altered or removed

REPAIR REPLACEMENT AS PROVIDED UNDER THIS WARRANTY IS YOUR EXCLUSIVE REMEDY. HUNTKEY USA INC. SHALL NOT BE LIABLE FOR ANY INCIDENTAL OR CONSEQUENTIAL DAMAGES FOR THE BREACH OF ANY EXPRESS OR IMPLIED WARRANTY ON THIS PRODUCT, INCLUDING, BUT NOT LIMITED TO LOST DATA, LOSS OF USE OF YOUR PRODUCT, LOST BUSINESS OR LOST PROFITS. HUNTKEY USA INC. PRODUCTS MAKES NO OTHER EXPRESS WARRANTIES WITH RESPECT TO THE PRODUCT, ALL EXPRESS AND IMPLIED WARRANTIES FOR THE PRODUCT, INCLUDING, BUT NOT LIMITED TO, ANY IMPLIED WARRANTIES OF AND CONDITIONS OF MERCHANTABILITY AND FITNESS FOR A PARTICULAR PURPOSE, ARE LIMITED IN DURATION TO THE WARRANTY PERIOD SET FORTH ABOVE AND NO WARRANTIES, WHETHER EXPRESS OR IMPLIED, WILL APPLY AFTER THE WARRANTY PERIOD. SOME STATES, PROVINCES AND JURISDICTIONS DO NOT ALLOW LIMITATIONS ON HOW LONG AN IMPLIED WARRANTY LASTS, SO THE ABOVE LIMITATION MAY NOT APPLY TO YOU. THIS WARRANTY GIVES YOU SPECIFIC LEGAL RIGHTS, AND YOU MAY ALSO HAVE OTHER RIGHTS, WHICH VARY FROM STATE TO STATE OR PROVINCE TO PROVINCE.

Contact Huntkey USA Inc:
For customer service please call 1-805-383-0003
Huntkey USA, Inc.
735 W Ventura Blvd., Suite B
Camarillo, CA 93010

