

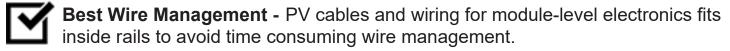
FLUSH MOUNT RAIL KIT EIGHT 93-INCH RAILS

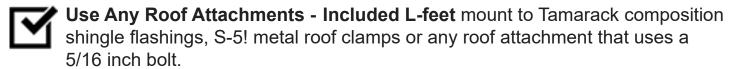
Save Time and Money

Attractive black rail mounting system provides easy installation, simple wire management, and great strength all in a single box



- Kit contains all parts required to mount 8 modules with widths of up to 46-inches in portrait orientation
- 1.6 or 2.3-inch rail height for spans up to 8 feet and wind speed up to 180 MPH
- Module clamps included in kits fit frame thickness of 30mm to 40mm; additional clamps available for modules with thicker frames
- UPS shippable





One Wrench Size - Install with ease and minimal tools. 1/2-inch socket fits all fasteners.

UL 2703 Listed - All components meet UL standards and have Class A Fire Rating for Type 1 and 2 modules.

PE Certified - Pre-stamped engineering letters available for most states.

Tamarack Solar Phone: 707-222-6240 Email: info@tamaracksolar.com Rev#2d

Tamarack Flush Mount 93-inch Rail Kit Install Eight PV Modules



Black Coated Rails

Attractive low-profile mounting of up to eight modules with four-foot roof attachment spacing. Certified for up to 180 MPH wind speed and 120 PSF snow load. Eight 93-inch rails included. Two rail heights available - 1.6-inch or 2.3-inch.



Push-In Bonding Rail Splice Quickly splice and bond

rail sections with no tools or fasteners. Top Clamps and Rail Mounts can be colocated with splice.

8 splices are included.



5050 Clamp

One clamp can be used as a mid-clamp or an end-clamp on modules with 30 mm to 40 mm frame height.

20 clamps included.





Rail Mount and L-Foot

Quickly and securely mount the rail from either side, to Tamarack composition shingle flashings, S-5! metal roof clamps or any roof attachment that uses a 5/16 inch bolt. **16 mounts and L-feet included**.



Wire Management Clip

Clips can be pushed into top of rail to keep cables in place. **24 clips included.**



Ground Lug


Use one per module row to ground rail with bare 6 to 10 AWG copper wire.

4 Ground Lugs included.



Channel End Clamp

This end clamp replaces the 50/50 clamp at the end of the row of modules for better aesthetics. It is your choice which part to use. **8 clamps included.**



Push-On End Cap

Caps give the rail system a finished look while allowing drainage. **8 caps included.**



MLPE Adapter

Use this adapter for mounting microinverters and optimizers on the rails under the modules. Use one adapter for each device.

12 adapters included.

Tamarack Solar Phone: 707-222-6240 Email: info@tamaracksolar.com Rev#2d