

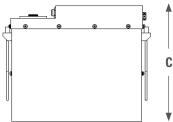


# **Lithium Ion Battery**

Discover Advanced Energy (AES) batteries allow for equipment design and functionality improvements and deliver productivity gains through enhanced cycling, charge time and weight reductions in stationary and mobile applications. Dramatic improvements in cycle life and charge efficiency combined with zero maintenance requirements provide the end user with significant cost of ownership savings.

## **MECHANICAL DRAWINGS**





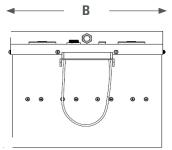
# **MECHANICAL SPECIFICATIONS**

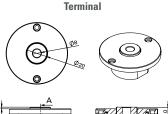
Length (A)	329.5 mm	13 in
Width (B)	347.5 mm	13.7 in
Height (C)	276 mm	10.8 in
Weight	40 kg	88 lb
Terminal	M8	
Terminal Torque	9 Nm +/- 3	6.64 ft-lb
Case Material	Steel	
IP Rating	IP 55	

## **ELECTRICAL SPECIFICATIONS**

Cell Chemistry	LiFePO <sub>4</sub>	
Cell Modules	8S 22P	
Charge Temperature	0°C / 45°C	32°F / 113°F
Discharge Temperature	-20°C / 50°C	-4°F / 122°F
Storage Temperature	-20°C / 45°C	-4°F / 113°F
Self-Discharge 25°C / 77°F	< 3% per month (battery off)	

CAUTION: Extra considerations must be given to depths of discharge, operating voltages and currents when designing systems for use at maximum operating temperatures.





Terminal units in mm

# **ELECTRICAL SPECIFICATIONS**

Nominal Voltage	25.6 V	
Charge Voltage	27.2 V	
Maximum Voltage*	29.2 V	
Minimum Voltage	22.4 V	
Nominal Capacity (1C)	110 Ah	
Nominal Energy (1C)	2816 Wh	
Max Continuous Current	110 A	
Peak Current	600 A for 3 seconds	

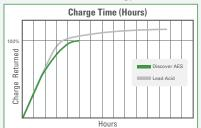
Electrical Specifications at 25°C. \* Do not exceed 40V at the battery terminals.

Con	Constant Power - Minutes of Discharge				
500 W	1000 W	2000 W	2500 W		
337	168	84	68		
Con	Constant Current - Minutes of Discharge				
@10A	@25A	@50A	@100A		
660	264	132	66		

# **BENEFITS & FEATURES**

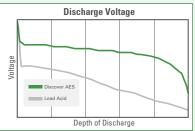
#### **Efficient & Fast Charging**

Discover AES batteries are 15% more efficient than lead acid batteries, allowing for reduced charge times and greater utilization of renewable energy sources.



#### **Efficient and Stable Discharge**

Deliver > 95% of their capacity at high and stable voltages, increasing equipment performance and reducing motor fatigue.



Partial State of Charge (SOC) Discover AES batteries will not suffer negative effects from partial SOC.

#### Weight Efficient

Systems are 1/3 the weight of their lead acid battery equivalent.

#### **Battery Management System**

Integrated Battery Management System to prevent abuse outside of current, voltage and temperature limits.

### SAFETY AND PERFORMANCE CERTIFIED

- IEC 62133
- UL 2271 (pending)
- UL1973 (pending)
- UN 38.3

# SHIPPING CLASSIFICATION

• UN 3480, Class 9 (Lithium ion batteries)





808-0002 REV D

discoverbattery.com

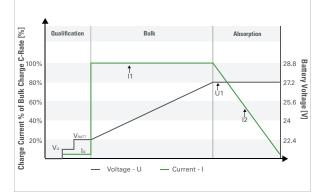
## NOTE 1<sup>A</sup>:

Qualification is a hand shaking procedure that allows a charger to wake up an auto-on equiped AES battery. Qualification is an optional feature and not required for standard charging.

#### CAUTION<sup>0</sup>:

Extra considerations must be given to depths of discharge, operating voltages and currents when designing systems for use at maximum operating temperatures.

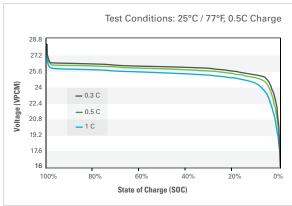
## **VOLTAGE REGULATED IU CURVE** <sup>A</sup>



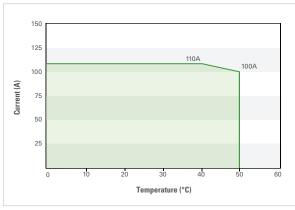
## **VOLTAGE REGULATED IU CHARGING CURVE PARAMETERS**

Nominal Voltage	24 V	
Qualification Voltage ( $V_{a}^{*}$ )	Min 12 V / Max 24 V ( $I_{0}$ < 1 A)	
Battery Voltage (V <sub>BATT)</sub>	$\geq$ 20 V	
Bulk Current (I1)	55 A recommended 110 A maximum	
Absorption Voltage (U1)	27.2 V	
Termination Charge Current	l2 ≤ 2 A	
*Qualification is optional to utilize auto-on feature		

## **VOLTAGE IN RELATION TO THE STATE OF CHARGE (SOC)**



## **THERMAL DERATING CURVE (CURRENT)**<sup>°</sup>



### **CAUTION:**

Direct connection to DC motors without proper safety protection, motor controllers, and external motor voltage clamping systems (such as high power anti-parallel diodes or braking resistor systems) may result in damage to the internal pack protection system which may result in unsafe situations. Please consult Discover technical support before directly connecting any motor loads.

Discover Energy Corp. attempts to ensure the correctness of the product description and data contained herein. We reserve the right to change designs, specifications and pricing at any time without notice or obligation. It is the responsibility of the reader of this information to verify any and all information presented herein.

## **DISCHARGE VOLTAGE IN RELATION TO THE TEMPERATURE**

